

Contents

- **3** SQUIX label printers for industrial applications
- **4 5** Industrial printers with a left-aligned material guide
- **6 7** Label printers with a centered material guide
 - 8 Operation panel
 - **9** Print heads, print rollers, interfaces
- **10 11** Technical data
- 12 13 Label software cablabel S3

 Printing in stand-alone operation

 Printer control and administration
- **14 17** Accessories
- **18 19** Applicator S1000
 - **20** Applicator S3200 Demand modules
 - **21** All-around labeler Mounting equipment
 - **22** Label printers with special covers or protection chassis
 - 23 Maintenance, services, training
- **24 26** Delivery program

Scopes of delivery, design and technical specifications correspond to the date of the printing. Subject to change. The data provided in the catalog do not represent any warranty or guarantee.



SQUIX

Label printers for industrial applications

The professional **SQUIX** label printers are the further development of the successful A⁺ printer series. They fit with a wide range of industrial applications. They have been developed with focus on easy and convenient operation and high reliability.

The print mechanics and the chassis are made of high-quality materials and perfectly match in terms of shape and function. A large number of peripherals and software enable customer-specific solutions.

Whether they are operated in stand-alone mode, in a PC application or within a network - the rugged SQUIX printers are always up to the mark. The high-speed processor ensures fast job processing and immediately provides the required label.

- innovative technology
- easy operation
- accurate imprint
- reliable and fast printing
- compact, appealing design
- highest quality standards

Sample applications:

PCB labels

When only little space is available – smallest label size 4 x 3 mm

Type plates

Pin sharp fonts, graphics and barcodes up to 600 dpi

Cardboard box and pallet labels

up to A5 size







Industrial printers





1.1 The slim one

for small labels when little footprint is available

Label printer	squ	IIX 2	
Printable resolution	dpi	300	600
Print speed	up to mm/s	250	150
Print width	up to mm	56.9	54.1



1.2 The universal one

The best-selling industrial device with a wide range of accessories.

Label printer	SQU	X 4.3	squ	IIX 4	
Printable resolution	dpi	203	300	300	600
Print speed	up to mm/s	250	250	300	150
Print width	up to mm	104	108.4	105.7	105.7



1.3 The wide one

for Odette and UCC labels in applications in logistics

Label printer	SQUI	X 6.3	
Printable resolution	dpi	203	300
Print speed	up to mm/s	250	250
Print width	up to mm	168	162.6



Basic versions

for printing on labels and continuous materials that are wound on rolls or fanfold. The material is separated at the jagged tear-off edge. Optionally, it can be cut or externally rewound.



Peel-off versions P

In addition to the basic version the labels can also be dispensed. The label is separated from the carrier material after the printing. It can be removed manually or by an applicator. Delivery includes I/O interface



The extra wide one

for pallet and barrel labels

Label printer		A8 ⁺
Printable resolution	dpi	300
Print speed	up to mm/s	150
Print width	up to mm	216

For further information on the A8⁺ see www.cab.de/en/a8plus



1 Hinged cover

The two-part cover made of impact-proof plastics folds when it is opened. Therefore, only little footprint is needed. The large panoramic window enables to check the material consumption and to track the full printing process.

2 Plungers

One plunger is fixed at the inner side. The second one is adjusted that far to the edge of the label until a good print image is ensured.

3 Rugged metal chassis

made of cast aluminum; basis to assemble all components

Print rollers' coating

Synthetic rubber is standard for accurate imprint; silicone is available as an option for an extra long service life at a higher imprint tolerance

5 Peel-off function

Via the peel-off plate, the label is separated from the carrier material. Accurate imprint and dispense are achieved with the powered rewind assist roller and the pinch roller.

Openion of the contraction of

Additional modules are easy to connect. All peripheral devices are plugged to the printer with two pins and fixed with a screw.

7 Ribbon holder

Fast and easy exchange of the ribbon is enabled with the three-part tightening axles.

8 Roll holder

The spring-mounted margin stop with a screw cap enables constant tension during material feed and therefore improves accurate imprint. If rolls with 100 mm core diameter are processed, an adapter is recommended.

Internal rewinder

Peel-off versions allow to rewind labels or carrier materials with or without a cardboard core. The three-part tightening axle provides easy material handling.

Rocker

When printing is started, the spring-mounted rocker with pulleys made of Teflon dampens the tension and therefore improves accurate imprint.

Material guide

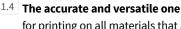
It is mounted on the rocker. The stop is adjusted to the edge of the label with the rotary knob.

Label printers M series

Material guide centered



Basic version



for printing on all materials that are wound on rolls or reels or fanfold - especially very small labels or slim continuous materials such as pressed shrink tubes.

As regards the label width, no adjustment of the plungers is needed.

Width-adapted print rollers are provided for slim materials.

Label printer	SQUIX	(4.3 M	SQUI	X 4 M	
Printable resolution	dpi	203	300	300	600
Print speed	up to mm/s	250	250	300	150
Print width	up to mm	104	108.4	105.7	105.7

Differences compared to a left-aligned material guide

1 Ribbon holder

Easy insertion of the ribbons is enabled with the three-part tightening axles.
A preprinted ruler simplifies the adjustment.

2 Roll holder

When setting the margin stop, the material roll is automatically centered. If rolls with 100 mm core diameter are processed, an adapter is recommended.

3 Plungers

Both plungers are fixed for all material widths. No print head settings or adjustments are necessary.

4 Material guide

The material guide just in front of the print roller provides accurate imprint. The material width is adjusted with a spindle.

5 Print rollers' coating

Synthetic rubber is standard for accurate imprint; silicone is available as an option for an extra long service life at a higher imprint tolerance

6 Slim print rollers

In order to achieve accurate imprint with slim materials and ribbons, also slim print rollers are needed. These prevent from print roller wear, print head contamination and errors during material feed.

Coating: synthetic rubber



Label printers MT series



1.5 The textile printer

It is also possible to print on labels or continuous materials that are wound on rolls or reels.

As regards the label width, no adjustment of the plungers is needed. \\

Width-adapted print rollers are provided for slim materials.

Label printer	SQUIX 4.3 MT	SQUI	K 4 MT	
Printable resolution	dpi	300	300	600
Print speed	up to mm/s	250	300	150
Print width	up to mm	108.4	105.7	105.7

Differences compared to a left-aligned material guide

Ribbon holder

Easy insertion of the ribbons is enabled with the three-part tightening axles.

A preprinted ruler simplifies the adjustment.

2 Roll holder

When setting the margin stop, the material roll is automatically centered. If rolls with 100 mm core diameter are processed, an adapter is recommended.

3 Plungers

Both plungers are fixed for all material widths. No print head settings or adjustments are necessary.

4 Antistatic brush

Particularly with plastic materials the electrostatic charge is discharged after printing.

Separator

At high heat energy the ribbon can stick with the textile tape. A roller reliably separates the material from the ribbon.

6 Material guide

The material guide just in front of the print roller provides accurate imprint. The material width is adjusted with a spindle.

Print rollers' coating

Synthetic rubber is standard for accurate imprint; silicone is available as an option for an extra long service life at a higher imprint tolerance

8 Slim print rollers

In order to achieve accurate imprint with slim materials and ribbons, also slim print rollers are needed. These prevent from print roller wear, print head contamination and errors during material feed.

Coating: synthetic rubber



Operation panel

Intuitive and easy operation with self-explanatory symbols to configure the device setups

- 1 LED signal: Power ON
- 2 Status bar: Data reception, Record data stream, Ribbon pre-warning, SD memory card / USB memory stick plugged in, Bluetooth, WLAN, Ethernet, USB Slave, Time
- 3 **Printer status:** Ready, Pause, Number of printed labels per print job, Label in peel-off position, Awaiting external start signal
- Periphery buttons
 Cutter/perforation cutter:
 External rewinder:
 Tear-off or peel-off mode:
 Applicator:

direct cutting winding outside or inside print the next label label application

- **5** Operation
 - Jump to menu
 - Reprint last label
- Stop and delete all print jobs
- Label feed
- Interrupt and continue print job



- **6 USB slot** to connect the Service Key or a memory stick, to load data in the IFFS storage
- USB WLAN stick 2.4 GHz 802.11b/g/n included as an extra item in the scope of delivery; In hotspot mode it is possible to directly connect a mobile device with the printer via WLAN.



Setup options



Printing parameters



Print position Y



Print speeds



Video tutorials

External operation panel

providing the same functionality as on the printer

Landscape or portrait mode display

Users are free to choose whether to operate the printer on the external panel or on the one integrated in the device.

Printer connection: USB 2.0 Hi-speed device

- 1 LED: Power ON
- USB slot to connect the Service Key or a memory stick, to load data in the IFFS storage
- 3 Connecting cable USB, lengths 1,8 m, 3 m, 5 m Use only specified cables if length succeeds 3 m; for dimensions see assembly instructions



Print heads



All print heads are freely interchangeable at equal width. They are automatically detected and calibrated by the CPU.

Major data such as running performance, maximum operating temperature and heat energy are directly stored in the print head. The data can be read at the plant.

Print heads for SQUIX 2, SQUIX 4 - 300, 600 dpi

for a sharp-edge print image for type plates with small fonts, graphics and material marking with high energy needs

Print heads for SQUIX 4.3, SQUIX 6.3 - 203, 300 dpi

durable, for rough surroundings and thermal direct printing

Print rollers in two types of material



Print rollers DR

Coating: synthetic rubber
They are suited for accurate imprint and provided as standard.

Print rollers DRS

Coating: silicone

They have an extra long service life at a higher imprint tolerance.

Interfaces on the back of the device



- Slot for SD memory card
- 2 x USB host interfaces to connect a Service Key, USB memory stick, keyboard, barcode scanner, USB Bluetooth adapter, USB WLAN stick, external operation panel
- 3 USB 2.0 Hi-speed device to connect a PC
- 4 Ethernet 10/100 BASE-T
- **5 RS232C interface** 1,200 to 230,400 baud/8 bit
- 6 3.1 I/O interface standard with peel-off devices, accessory to basic devices Labeling is started with a PLC, a sensor or a hand switch. At the same time, status and error messages are issued.

Compliant with IEC/EN 61131-2, type 1+3; all inputs and outputs are galvanically isolated and protected from reverse polarity. In addition, outputs are short circuit protected.

Inputs PNP

Start print and apply Print first label Reprint Delete print job Label dispensed Interrupt labeling Pause Reset

Outputs PNP; NPN on request

Printer/periphery ready
Print job available
Applicator in initial position
Paper feed ON
Label in peel-off position
Applicator in apply position
Ribbon pre-warning
Common error

Technical data

									•	typi	cal C	possib	le =	standar	d 🗆	option
		1		co		.2	, IIIV		.3			.4	IIIV	COLUN	1.5	шу
Label printer	Туре		UIX 2		UIX .3		UIX 4		UIX .3		UIX 3 M		UIX M	SQUIX 4.3 MT		UIX MT
Material feed					left-a	ligned							centere	d		
Printing	Thermal transfer	•	•	•	•	•	•	•	•	•	•	•	•	•	•	•
method	Thermal direct	0	-	•	•	0	-	•	•	•	•	0	-	•	0	-
Printable resolution	dpi		600	203	300	300	600	203	300	203	300	300	600	300	300	600
Print speed Print width	up to mm/s up to mm	250 56.9	150 54.1	250 104	250 108.4	300 105.7	150 105.7	250 168	250 162.6	250 104	250	300 105.7	150	250 108.4	300 105.7	150
Start of printing	Distance to locating edge mm		2	2.8	1.2		2	0.5	3.2	25	100.4	105.1		ered	105.7	105.1
Material ¹⁾	Distance to tocating eage 11111		_	2.0	1.2		_	0.5	5.2	23			CCIII	.crcu		
Paper, cardboard,																
plastics PET, PE, PP,	PI, PVC, PU, acrylate, Tyvec															
Shrink tubes	ready-for-use		-		()		(OC		(0	
	continuous, pressed		-			_			-			•			0	
Textile tapes											(<u> </u>			•	
Packing	on rolls, fanfold on reels		•			-			•			•			-	
	Roll diameter up to mm		-			_			205			•			•	
	Core diameter mm								38.1 - 76	;						
	Winding								ide or ir							
Labels	Width mm	4 -	63		20 -	116			176		4 -	110			4 - 110	
	Height excl. label backfeed ²⁾ from mm		4			4			6			3			4	
	incl. label backfeed ²⁾ from mm		4			6			.2			4			6	
	incl. lab. backf. / peel-off from mm	(6			6			.2			6			-	
	Thickness mm								0.03 - 0.0	5						
Liner material	Width mm	24	- 67		24 -	120			180	•	9 -	114			9 - 114	
Continuous material	Thickness mm	24	- 67		24	120			.03 - 0.1 180	.6	0	114			9 - 114	
Continuous material	Width mm Thickness mm	24	- 01		24 -	120			0.05 - 0.5	5	9-	114			9-114	
	Weight (cardboard) up to g/m²								300	,						
Shrink tubes	Width ready-for-use up to mm		_		1	20			-		1	14			114	
	continuous, pressed mm		_			_			_		4 -	85			4 - 85	
	Thickness up to mm		-		1	.1			_		1	.1			1.1	
Ribbon ³⁾	Ink side							outs	ide or ir	iside						
	Roll diameter up to mm								80							
	Core diameter mm								25.4							
	Variable length up to m Width mm	2.5	F 7		25	114		Γ0	450		25	114) F 11/	
Internal rewinder o		25	- 57		25 -	114		50 -	170		25 -	- 114			25 - 114	
Outside diameter	up to mm						14	12							_	
Core diameter	mm						4								-	
Winding							out	side							-	
Printer sizes and we	•													,		
Width x Height x Dep			88 x 460		252 x 2		0		88 x 460		252 x 2)	252	x 288 x	460
Weight	kg		9			.0]	.4]	LO			10	
Gap sensor	for	lah	als as n	unch m	arke ar	d and	of mater	rial nri	nt mark	c on tr	anchara	ant mat	oriale			
Reflective sensor	reflex from below or top for						t marks						CITALS			
Distance of sensor	to locating edge left-aligned mm		26			60	· · · · · · · · · · · · ·		60			-			_	
	from centre to locating edge centered mm		_			_			-		0 -	- 55			0 - 55	
Material passage	up to mm								2							
Electronics																
Processor 32 bit cloc									800							
Main memory (RAM)	MB MB								256							
Data memory (IFFS)	memory card (SDHC, SDXC) up to GB								50 512							
Battery for time and									J12							
•	power is switched off (e.g. serial numbering)															
Interfaces	(1.0)															
RS232C 1,200 to 230,	400 baud/8 bit															
USB 2.0 Hi-speed dev	vice to connect a PC															
Ethernet 10/100 BAS		TIM	IE, NTP	, Zeroco	onf, SO	AP web	P, HTTP/ service		, FTP/F	TPS, SN	ATP, SN	MP,				
1 x USB host on the o	· · · · · · · · · · · · · · · · · · ·		rvice Ke	-		-										
1 x USB host on the o	· · ·	Ser		y, USB	memor	y stick	keyboa									
USB WLAN stick 2.4 (US	B Blueto	ooth ac	apter,	JSB WL	.AN sticl	k, exter				ovtro ita	m in +h	e scope	of dol:	verv)
	GHz 802.11b/g/n + 5 GHz 802.11a/n/ac,									iciadel	a us dii t			с эсоре	or dell	, ci y)
USB Bluetooth adapt																
Peripheral connection																
Digital I/O with 8 inpo	•															
	Basic device															

¹⁾ The material specifications are standard values. Applications with small labels, very thin, slim, thick and stiff materials as well as strongly adherent labels have to be tested.
²⁾ in cases of tearing off, cutting, rewinding
³⁾ The ribbon should at least correspond with the width of the liner material.

 \blacksquare standard \square option

Technical data

Operating data Power supply		100 - 240 VAC, 50/	60 Hz, PFC				
Power consumption		Standby < 10 W / t	·				
	peration	-	%, not condensin	g			
	tock		%, not condensin				
Ť	ransport	-25 - 60°C / 20 - 85	5 - 60°C / 20 - 85 %, not condensing				
Approvals		CE, FCC Class A, IC CCC, EAC, BIS, BS	ES-3, cULus, CB, Co MI, KC-Mark, RCM	C Mexico,			
Operation panel							
Colored LCD touch dis	play	Screen diagonal	" 4,3 (Height px 272 x 4	180			
Setup options		nesolution matri	trieigne px = i = ii				
	Print Labels Ribbon Tear-off Peel-off Cut Apply Interface Error	is	Region: - Language - Country - Keyboard - Time zone Time Display: - Brightness - Power saving m - Orientation Interpreter	ode			
Status bar							
	Ribbon p	eption lata stream ore-warning ory card plugged mory stick plugged	Bluetooth WLAN Ethernet USB slave Time				
Monitoring							
Test routines	End of ril	of ribbon winding	Periphery error Print head voltage Print head temper Print head open Pinch roller open (peel-off device, so	rature			
System diagnostics	on start-	up, including print l	nead detection				
Information display,	Status pr		Test grid				
test printout, analysis	Fonts list List of de WLAN sta	t evices	Label profile List of events Monitor mode				
Status reports	e.g. prir - Device s - Display	t of device settings, nt lengths and servi- status request by so of, e.g., network en e errors, periphery o	ce hours oftware command ors, no links,				
Fonts							
Font types internally provided	5 bitmap 12 x 12 d 16 x 16 d 16 x 32 d OCR-A OCR-B	ots ots ots	7 vector fonts: AR Heiti Medium 0 CG Triumvirate Co Garuda HanWangHeiLight Monospace 821 Swiss 721 Swiss 721 Bold	ndensed Bolo			
to be stored	TrueType						
Character sets	DOS 437, EBCDIC 5 ISO 8859 WinOEM UTF-8 MacRom DEC MCS KOI8-R Western	-1 to -10 and -13 to 720 an		869			
	Chinese : Chinese : Thai	simplified traditional	Latin Hebrew Arabic				
Bitmap fonts	Zoom fac Orientati	nd heights 1 - 3 mm ctors 2 to 10 ions 0°, 90°, 180°, 27	0°				
Vector / TrueType font	Variable	idth and height 0,9 zoom ion 360° in steps of 1					
Font styles		ic, underlined, outl ling from the font ty					

Graphics				
Graphic elements	i	Lines, arrows, rectangles - filled or filled with fadir		
Graphic formats		PCX, IMG, BMP, TIF, MAC,	GIF, PNG	
Barcodes				
Linear		Code 39, Code 93 Code 39 Full ASCII Code 128 A, B, C EAN 8, 13 EAN/UCC 128/GS1-128 EAN/UPC Appendix 2 EAN/UPC Appendix 5 FIM HIBC	Interleaved 2/5 Ident and routing code of Deutsche Post Codabar JAN 8, 13 MSI Plessey Postnet RSS 14 UPC A, E, E0	3
2D and stacked		All codes are variable in t modular width and ratio	d, stacked, stacked omni-dir terms of height, ; orientations 0°, 90°, 180°, 2 intout and start / stop code	
Software			•	
Label software		cablabel S3 Lite cablabel S3 Viewer cablabel S3 Pro cablabel S3 Print		
Also running	with	CODESOFT NiceLabel EASYLABEL BarTender		
Stand-alone oper	ation			
Windows printer drivers WHQL certified	for	Windows Vista Windows 7 Windows 8 Windows 8.1 Windows 10	Server 2008 Server 2008 R2 Server 2012 Server 2012 R2 Server 2016	•
Apple Mac OS X printer drivers		from version 10.6		
Linux printer drivers		from CUPS 1.2		
Programming		JScript printer language abc Basic Compiler		
Integration		SAP Database Connector		
Administration		Printer control Configuration in Intranet Network Manager (in pre		

cab uses free and Open Source Software in its products. For information see **www.cab.de/opensource**

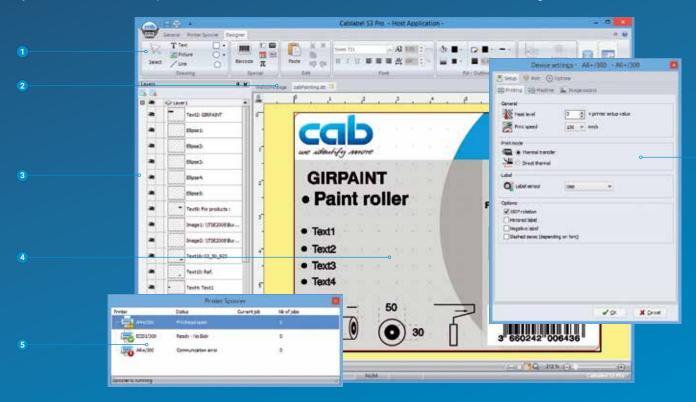
Label software cablabel S3

Designing, printing, administrating with cablabel S3

cablabel S3 opens up the full potential of cab devices.

First of all, the label must be designed. Only when it comes to printing it has to be decided whether the label shall be processed on a label printer, a print and apply or marking laser system.

cablabel S3 is of a modular design which makes it adaptable to requirements step by step. To support functions like native JScript programming, elements such as the JScript Viewer are embedded as plug-ins. The designer user interface and the JScript code are synchronized in real time. Special functions like the Database Connector or barcode testers can be integrated.



- Toolbar
 to create different label objects
- 2 Tabs
 to quickly switch from one running label design to another
- 3 Layers
 to administrate different label objects

- Designer
 simplifies the label design and displays the label WYSIWYG
- 5 **Printer spooler** to monitor all print jobs and the state of the printer
- 6 **Drivers**for setting and the communication with devices

Printing in stand-alone operation

This operating mode is the printer's ability to select and print labels even when it is not connected to a host system.

The label has to be designed with a software such as cablabel S3 or by direct programming with a text editor on a PC. Label formats, texts, graphics as well as database contents are stored on a memory card, a USB memory stick or in the internal IFFS memory.

Only variable data are sent to the printer via a keyboard, a barcode scanner, scales or other host systems and/or recalled by the Database Connector from the host and printed.



For further information see www.cab.de/en/cablabel

Printer control and administration

Printer drivers

To control the printer with a software other than cablabel S3, cab provides drivers in 32 / 64 bit for operating systems starting from Windows Vista, Mac OS 10.6 and Linux with CUPS 1.2.



Windows1) drivers

cab printer drivers are certified according to WHQL. They ensure optimum stability on the Windows operating system.



Mac OS X²⁾³⁾ drivers

cab provides CUPS-based printer drivers for Mac OS X applications.



Linux drivers3)

Linux drivers are CUPS-based.

Drivers are offered on the DVD delivered with the printer and for free download at www.cab.de/en/support

Printer programming

JScript

To control the printer, cab has developed the embedded programming language JScript. See manual for free download at www.cab.de/en/programming

ABC abc Basic Compiler

In addition to JScript and as an integral part of the firmware, it allows advanced printer programming before data are sent to printout. For example, external printer languages can be replaced without interfering in the current print job. Also data from other systems such as a scale, a barcode scanner or PLC can be integrated.

Printer integration

SAD

Printer Vendor Program

As a partner in SAP's⁴⁾ Printer Vendor Program, cab has developed a replace method to enable easy control of a cab printer via SAPScript from SAP R/3. Only variable data are sent to the printer by the host. Pictures and fonts that had priorly been stored in the local memory (IFFS, memory card, etc.) are merged.



- 1) Windows is a registered trademark of Microsoft Corporation
- ²⁾ MAC OS X is a registered trademark of Apple Computer, Inc.
- 3) Only for device series SQUIX (except of SQUIX MT), MACH 4S, EOS. Hermes+ and PX
- ⁴⁾ SAP and all corresponding logos are trademarks or registered trademarks of SAP SE

Printer administration

Configuration in Intranet and Internet

The HTTP and FTP server integrated in the printer via standard programs like a web browser or FTP clients allows printer control and configuration, firmware updates and memory card administration. Via email or SNMP, the SNMP and SMTP client datagram sends status, warning and error messages to administrators and users. Time and date are synchronized by a time server.



Network Manager in preparation
It is possible to simultaneously manage several printers within the network. Control, configuration, firmware updates, memory card administration, data synchronization

Cab Network Manager

Device Tools Options Help

Name Group Type Address Status Pin

192,158,150,50

192,158,100,54

192,158,100,54

192,158,100,54

and PIN administration are supported from one single location.

Database Connector

Printers connected to a network may directly access data from a central ODBC or OLEDB-ready database and print it on a label. While printing, data can be rewritten to the database.



Overview of accessories

					•	Турісаі О	Possible Stand	dard ⊔ Option
				1.1	1.2	1.3	1.4	1.5
Pos.	Printer add-ons	Basic device	Peel-off device	SQUIX 2	SQUIX 4.3 SQUIX 4	SQUIX 6.3	SQUIX 4.3 M SQUIX 4 M	SQUIX 4.3 MT SQUIX 4 MT
2.1	External operation panel	•	•					
Z,1	Connecting cable USB, lengths 1,8 m, 3 m, 5 m	•	•					
2.2	Print rollers DR4-M25, -M50, -M80	•	•	_	-	-		
۷,۷	Print roller DRS	•	•					
2.3	Antistatic brush	•	•					
2.6	Adapter 100	•	•					
2.7	SD memory card 8 GB	•	•					
2.8	USB memory stick 8 GB	•	•					
2.9	USB WLAN stick	•	•					
2.10	USB Bluetooth adapter	•	•					
2.11	Barcode tester CC100	•	•					-
Labe	l peel-off							
2.12	Present sensor PS800	-	•				-	-
2.13	Present sensor PS900	-	•					-
2.14	Present sensor PS1000 MP	-	•	-	-	-		-
2.15	Extended peel-off plate DP410	-	•					-
2.16	Product sensor with reflector	-	•					-
Inter	faces, switches							
3.1	I/O interface	•	•					
3.2	I/O interface connector, SUB-D 25 pin	•	•					
3.3	Label selection - I/O box	•	•					
3.4	Hand switch TR2	•	•					
3.5	Foot switch	•	•					
Conn	ecting cable							
4.1	Connecting cable RS232 C, length 3 m	•	•					
Labe	cutting, perforating, stacking							
5.1	Cutters CU200, CU400, CU600	•	0					
J.1	with cutter tray	•	0	_		_		_
5.2	Perforation cutters PCU400/2,5, PCU400/10	•	0	-		-		
5.3	Stacker with cutter and base frame ST400 M	•	0	-	-	-		
Labe	l rewinding, unwinding							
6.1	Rewind guide plates RG200, RG400	-	•			-		-
6.3	External rewinders ER1/210, ER2/2101)	•	0	_			0	-
6.5	External rewinders ER4/300, ER6/300	•	0	_			0	-
6.6	External unwinders EU4/300, EU6/300	•	0	_				
6.7	Adapter kit for rewinders and unwinders	•	0	_				
Appli	cators, demand modules							
7.1-7.5	Applicators S1000-220, -300, -400	-	•					-
7.6-7.8	Applicator S3200	-	•			_		-
7.9	Demand modules S5104, S5106	-	•	-			-	-
7.10	All-around labeler	-	•			-		-
Mour	iting equipment							
8.1	Mounting plate	-	•			-	-	-
8.2	Profiles 40, 80, 120 mm	-	•			-	-	-
8.3	Base plate 500 x 255 mm	-	•			-	-	-
8.4	Floor stand 1600	-	•				-	-
8.5	Printer holder	-	•				-	-
	ial cover							
9.2	Hinged cover for the food industry	•	•					
	ection chassis	-						
9.3	Stainless steel chassis for food applications	•	•	_				_
9.4	Dust protection chassis	•	•	_				_
	Protection chassis for cleanroom applications	-	•					

● Typical ○ Possible ■ Standard □ Option

 $^{^{\}mbox{\tiny 1)}}$ from the A+ printer series, adapted to SQUIX; provided until the external rewinders ER20x are available

Accessories

2.1		Label peel-off	
cob	External operation panel	2.12	Present sensor PS800 for a left-aligned material guide
			The sensor detects the label in peel-off position. After the label has been removed the next one is
	Connecting cable USB, length 1,8 m		automatically printed.
	Connecting cable USB, length 3 m		Label width from 16 mm
., .,	Connecting cable USB, length 5 m		Label height from 6 mm Distance to locating edge 7 mm
2.2	Print roller DR4-M25 Material width up to 25 mm Synthetic rubber coating for accurate imprint	2.13	Present sensor PS900 for a left-aligned or centered material guide
	Print roller DR4-M50		The moveable sensor is foremost used with very small labels or labels that are shaped according to user specifications. After the label has been removed the next one is automatically printed.
	Material width up to 50 mm Synthetic rubber coating for accurate imprint		Label width from 4 mm Label height from 6 mm Left-aligned: distance to locating edge 12-60 mm centered: position middle centered
	Print roller DR4-M80 Material width up to 80 mm Synthetic rubber coating for accurate imprint	2.14	Present sensor PS1000 MP for a centered material guide
	Print roller DRS4 Material width up to 120 mm		The sensor detects the label in peel-off position. After the label has been removed the next one is automatically printed.
	Silicone coating for an extra long service life at a higher imprint tolerance		Label width from 4 mm Label height from 6 mm Position middle centered
2.6	Antistatic brush Particularly with plastic materials the electrostatic charge is discharged after printing.	2.15	Extended peel-off plate DP410 for strong-adhesive labels or labels with a thick carrier material that are hard to remove. Only in conjunction with printing on demand triggered via a display button or control signal. A present sensor cannot be used.
Q.	Adapter 100 for label rolls with 100 mm core diameter and more than 180 mm outside diameter	2.16	Product sensor with reflector Reflective light barrier to automatically detect a product on the conveyor belt
2.7		Interfaces, switches	
	SD memory card 8 GB	3.1	I/O interface Labeling is started with a PLC, a sensor or a hand
2.8	USB memory stick 8 GB	Na.	switch. At the same time, status and error messages are issued. Standard with peel-off devices, accessory to basic devices
2.9	■ 2.4 GHz 802.11b/g/n + 5 GHz 802.11a/n/ac in infrastructure mode with rod antenna for extended reach	3.2	I/O interface connector, SUB-D 25 pin with screw clamps to connect all control signals to the I/O interface
2.10	USB Bluetooth adapter	3.3	Label selection - I/O box Up to 16 different labels per box can be selected
2.11	Barcode tester CC100 for linear and 2D barcodes The readability or content of a horozontally or vertically printed barcode is checked by a camera		from the memory card by a master control, e.g. PLC. Two boxes can be connected. The I/O box allows simple PLC control processes with four inputs and outputs each via abc programming.
1	right after the printing. In case of a faulty code printing is stopped and the label removed.	3.4	Hand switch TR2 to connect to the I/O interface
	The tester can be used in tear-off mode, peel-off mode or with an external rewinder. For further information see the operator's manual.	3.5	Foot switch to connect to the I/O interface
		Connecting cable	
		4.1	

Connecting cable RS232 C 9/9 pin, length 3 m

Accessories



Paper labels, self-adhesive labels, cardboard, textile or plastic materials as well as shrink tubes can be cut.

Cutter tray

Cutter CU

to collect up to approx. 50 labels

Label cutting, perforating, stacking

			Cutter					
Technical data			CU200	CU	CU600			
To be use	d with		SQUIX 2	SQUIX 4.3 SQUIX 4	SQUIX 4.3 M SQUIX 4 M SQUIX 4.3 MT SQUIX 4 MT	SQUIX 6.3		
Material	Width	up to mm	67	120	114	180		
	Weight cardboa	rd gr/m²	60-300					
	Thickness	mm		0.0	5-1.1			
Cutting le	ength	from mm	5					
Gap heigh	nt	up to mm	2.5					
Cuts/min	, without materia	up to	100					
Stop prin	t job when		final cutter position has not been reached					
Cutter tra	ау							
Label hei	ght	up to mm	-	1	00	-		

5.2

Perforation cutter PCU400

Continuous materials such as textiles or shrink tubes are perforated before they are manually separated. In addition, the materials can also be cut.

			Perforati	on cutter	
Technica	l data		PCU400/2,5 PCU400/1		
To be used with			SQUIX 4.3, SQUIX SQUIX 4 M, SQUIX 4		
Perforating Web distance Web width		mm	2.5	10	
		mm	0.5		
Material	Width	up to mm	8	5	
	Weight cardboard	d gr/m²	60-3	300	
	Thickness	mm	0.05	-1.1	
Cutting le	ength	from mm	5		
Gap height up to mm		2.5			
Cuts/min, without material up to		100			
Stop prin	t job when		final cutter position has not been reached		



Stacker with cutter ST400 M

- 1 The printed materials are cut and stacked. If the maximum stack height is reached, printing is interrupted. Limitations may apply to stiff or curved materials. We recommend to have these materials tested at our premise.
- 2 With the base frame the devices can be placed anywhere on the table.

			Stacker with cutter
Technical data			ST400 M
To be used with			SQUIX 4.3 M, SQUIX 4 M SQUIX 4.3 MT, SQUIX 4 MT
Material	Width	mm	20-100
	Weight cardboard	l gr/m²	60-300
	Thickness	mm	0.05-0.8
Cutting le	ngth	mm	20-150
Gap heigh	nt	up to mm	1.2
Cuts/min,	s/min, without material up to		100
Stop print job when			Final cutter position has not been reached, paper jam, stacker cover open, stack height has been reached
Stack heig	ght	up to mm	100



Support table - label W x H

The support table and the protective cover are adapted to the label size. They have to be ordered separately.

Accessories







with or without a cardboard core

Rewind guide plates RG for internal rewinding Internal rewinding is possible with peel-off printers. The peel-off plate is replaced by a rewind guide plate.

				Rewind guide plate			
Technical data			RG200	RG-	400		
	To be used with		SQUIX 2 P	SQUIX 4.3 P SQUIX 4 P	SQUIX 4.3 MP SQUIX 4 MP		
	Material width	up to mm	67	120	114		
1	Roll diameter	up to mm		142			
	Tightening axle for core diameter	mm		38.1-40			
	Winding			outside			

External rewinders ER1, ER2 to connect directly to the printer The rewinder is screwed with the label printer. Label winding is either outside or inside. The electronic swing arm control ensures that the winding stays consistent and tight.

		External rewinder		
Technical data		ER1/210	ER2/210	
To be used with		SQUIX 4.3, SQUIX 4 SQUIX 4.3 M, SQUIX 4 M	SQUIX 6.3	
Material width	up to mm	120	180	
Roll diamater	up to mm	205		
Tightening axle for core diameter	mm	76		
Winding		outside or inside		



The rewinder may be attached to any external printer. Label winding is either outside or inside. The electronic swing arm control ensures that the winding stays consistent and tight.

		External rewinder			
Technical data		ER4/300	ER6/300		
To be used with		SQUIX 4.3, SQUIX 4 SQUIX 4.3 M, SQUIX 4 M	SQUIX 6.3		
Material width	up to mm	120	180		
Roll diameter	up to mm	300			
Tightening axle for core diameter	mm	n 76			
Winding		outside o	or inside		
Adapter kit for					
ER4, ER6 with SQUIX					
ER4, ER6 and EU4, EU6 with	SQUIX				



Label unwinding

External unwinders EU

ensure consistent label feed with heavy rolls. Either outside or inside wound rolls can be processed.

		External unwinder			
Technical data		EU4	/300	EU6/300	
To be used with		SQUIX 4.3 SQUIX 4	SQUIX 4.3 M SQUIX 4 M SQUIX 4.3 MT SQUIX 4 MT	SQUIX 6.3	
Material width	up to mm	120	114	180	
Roll diameter	up to mm	300			
Core diameter	mm		38.1		
V	vith adapter mm		76		
Winding		outside or inside			
Adapter kit for					
EU4, EU6 with SQUIX					
ER4, ER6 and EU4, EU6 wit	h SQUIX				



Applicator S1000



Labeling in real time

The applicator S1000 fixed to a SQUIX provides a cost-effective solution for peel-off printers - in semi-automatic operation or when vertically assembled in production lines. A stroke cylinder applies the label on the product.

Long service life

Low wear because of a ball-bearing linear guidance

Variable product heights

The stroke cylinder enables labeling at different heights. It is available in various stroke lengths.

3 Compressed air pressure regulation unit

Micro filters prevent from contamination.
The regulation unit enables a permanent high labeling quality.

4 High process reliability

Supporting air, suction air and the stroke speed are all adjustable. If sensitive products and packagings are processed, the suction force can be reduced to less than 10 N (1 kg). The vacuum holes are purged after every labeling process to avoid contamination.

5 Label sizes

Label widths 25 to 176 mm and heights 25 to 200 mm can be applied.

6 Supporting air to blow the labels onto the pad

Pad

The labels are given to the pad and held there by vacuum. Pad and label are moved by a stroke cylinder to the product.

Pre-dispense button

to check the labeling process. Pushing the button once means that the label is printed and taken over by the applicator. Pushing the button again starts the labeling process.

	Applicator			
Technical data	S1000-220	S1000-300	S1000-400	
To be used with	SQUIX 2, SQUIX 4.3, SQUIX 4 SQUIX 4.3 M, SQUIX 4 M, SQUIX 6.3			
Cylinder stroke	mm	220	300	400
Tamp stroke below device	mm	64	144	244
Compressed air	bar	4.5		
Cycle time approx.1)		25 labels/min		

¹⁾ Calculated with 100 mm stroke below device, label height 100 mm, print speed 100 mm/s

Accessories




Universal pads

The rasterized vacuum holes are covered by a foil and pierced according to the label size.

	Universal pad			
Technical data		A10	021	A1021
To be used with		SQUIX 2	SQUIX 4.3 SQUIX 4	SQUIX 4.3 SQUIX 4
Label width	mm	25-63	25-70	25-90
Label height	mm	25-60		25-90
Product surface		flat		
Product height		variable		
Product during labeling		not in motion		

Applicator S1000 accessories



Tamp pads

are manufactured according to the label size.

		Tamp pad				
Technical data		A1021				
To be used with		SQUIX 2	SQUIX 4.3 SQUIX 4	SQUIX 6.3		
Label width	mm	25-63	25-116	50-176		
Label height	mm	25-200				
Product surface		flat				
Product height		variable				
Product during labeling		not in motion				




Universal pads spring-mounted

The spring deflection allows labeling even on curved surfaces. The rasterized vacuum holes are covered by a foil and pierced according to the label size.

Tamp pads spring-mounted

The spring deflection allows labeling even on curved surfaces; manufactured according to the label size

		Univer	sal pad	Tamp	pad	
Technical data		A1321	A1321	A13	21	
To be used with		SQUIX 4.3, 4	SQUIX 4.3, 4	SQUIX 4.3, 4	SQUIX 6.3	
Label width	mm	25-116	25-116	25-116	50-176	
Label height	mm	25-102 25-152 25-200			200	
Product surface		flat				
Product height		variable				
Product during labeling		not in motion				



Blow pads

Labels may be blown on pressure-sensitive products. For this, the blow pad moves to a fixed height. The position of the product that has to be labeled is approx. 10 mm below.

		Blow pad				
Technical data		A2021				
To be used with		SQUIX 2	SQUIX 4.3, 4	SQUIX 6.3		
Label width	mm	25-63	25-116			
Label height	mm	25-100 on reques				
Product surface		flat				
Product height		fixed				
Product during labeling		in motion or not in motion				



Roll-on pads

The label is moved right below the roll during the printing. The pad moves onto the product. The label is taken over by the product and rolled on.

		Roll-on pad				
Technical data		A1411				
To be used with		SQUIX 4.3, 4	SQUIX 6.3			
Label width	mm	25-116	50-176			
Label height	mm	80-200				
Product surface		flat				
Product height		variable				
Product during labeling		in motion				

Applicator S3200



Labeling in real time

An applicator S3200 fixed to a SQUIX provides a cost-effective solution for peel-off printers - in semi-automatic operation or when vertically assembled in production lines. With the S3200 printed labels are automatically applied on the product. The labels are placed with a rotary cylinder 45° to 95° to the horizontal and applied on the product with a short stroke cylinder. All information on the service life, predispense, compressed air regulation, process reliability and supporting air correspond with the applicator S1000 (see page 18).

	Applicator
Technical data	\$3200
To be used with	SQUIX 2, SQUIX 4.3, SQUIX 4, SQUIX 4.3 M, SQUIX 4 M
Rotary cylinder	45°-95°
Stroke cylinder up to mm	30
Immersion depth up to mm pad F	5
Compressed air bar	4.5
Cycle time approx.1)	20 labels/min

¹⁾ Calculated with label height 40 mm, print speed 100 mm/s

Tamp or blow pads

are manufactured according to the label size.

		Tam	p pad	Blow pad	
Technical data	echnical data		A3200-1100		0-2100
To be used with		SQUIX 2 SQUIX 4.3, 4		SQUIX 2	SQUIX 4.3, 4
Label width	mm	4-63	10-116	10-63	10-116
Label height	mm	6-80		10-80	
Product surface		flat			
Product during labe	ling	not in	motion	in motion or	not in motion

Demand modules



Demand modules S5104, S5106

to label products in motion on a conveyor belt. A product sensor detects the labeling position. The peel-off process is started and at the same time the next label is printed. The transport speed has to be synchronized with the print speed. A reflective sensor monitors the positioning.

		Demand	module	
Technical data		S5104	S5106	
To be used with		SQUIX 4.3, SQUIX 4	SQUIX 6.3	
Label width	mm	25-116	50-176	
Label height	mm	25-210		
Distance from print line to peel-off plate	mm	336-518		
Product surface		flat		
Product height		fixed		
Product during labeling		in motion, speed synchronized with the printer		
Cycle time approx.1)		60 labe	ls/min	

¹⁾ Calculated with label height 100 mm, print speed 100 mm/s

All-around labeler



All-around labeler

With the module cylindric objects can be labeled throughout the entire 360° circumference. The product is laid onto the rolls and the labeling process is started with a hand or foot switch.

		Tamı	p pad	
Technical data		A1021	M1021	
To be used with		SQUIX 2	SQUIX 4.3, SQUIX 4	
Label width	mm	25-63	25-116	
Label height	mm	25-	140	
Product diameter	mm	12-	-40	
Product surface		cylindric		
Product during labeling		in rotary	/ motion	

Mounting equipment for the SQUIX label printers



Mounting foot

to fix the print and apply system and the product holder

Mounting plate

The print and apply system is assembled on the mounting plate.

2 Profile

Aluminum square profile, standard lengths 40, 80, 120 mm; other lengths are possible on request

Base plate

to fix the product holder Standard size 500 x 255 mm



Floor stand

It enables fast and flexible printer use in any production line. The labeling position is easily adjustable according to the height and width of the product. Four guide rollers provide mobility of the carriage. The floor stand is aligned with adjustable feet at the place of application.

		Floor stand
Technical data		1600
Total height	mm	1,600
Labeling height	up to mm	1,400
Offset to label centre	mm	230-500
Carriage Width x Height x Depth	mm	600 x 140 x 860



Printer holder

The label printer is fixed on the mounting plate and quick-locked.

Label printers with special covers or protection chassis



Printers with a conductive ESD surface

Available for all printer types

To protect from electrostatic charge, all parts of the casing are manufactured according to DIN EN 61340-5-1:2016.

Surface resistance according to DIN IEC 60093 ≤ 10⁴ ohm; charge is reduced from 1,000 V to 100 V in less than two seconds

Hinged upper cover available as an accessory



Printers with a detectable hinged cover for food applications

Available for all printer types

Magnetic cover so that splintered parts can be detected by metal detectors or x-ray inspection systems

Blue surface to distinguish from food products

If requested, the entire casing can be manufactured detectable.

The material complies with the food regulations such as EU no. 10/2011 and FDA CFR 21 177.2600.



Stainless steel chassis for food applications

Available for printer types SQUIX 4 and SQUIX 6

Labels are removed through the front opening.

To replace the materials, the front flap is opened and the printer is pulled out on telescopic rails. The flap is closed for steam jet cleaning.

Protection class IP69K according to EN 60529



Dust protection chassis

Available for printer types SQUIX 4 and SQUIX 6

Labels are removed through the front opening.

The fan and the filter provide overpressure and prevent from dust entering the chassis.

Protection class IP52 according to EN 60529

Protection chassis with extraction socket for cleanroom applications

Available for printer types SQUIX 4 and SQUIX 6

Maintenance



Label sensor

It can be unlocked with finger pressure and pulled out for cleaning.



Print head

Easy exchange in few simple steps. Adjustments or setups are basically not necessary.



Print roller

It can be easily unlocked with a screw for cleaning or replacement.

Assembly tool

ONE tool is provided with the printer to replace all components or to mount periphery.



Services

Well-trained cab service engineers worldwide support in the maintenance and repair of the devices.

Send your printer to a cab service center or a cab service partner selected by us. Your device will be checked and repaired within few workdays. If requested, a loan device will be offered.

You prefer maintenance and repair on-site in your company? Then make an appointment with our Services Department: Phone +49 721 6626 300, Email: service.de@cab.de

Training

Enhance your know-how on cab devices with regard to an effective use, service and repair.

In Karlsruhe we offer trainings on the handling of the devices, label design, software, printer drivers, programming, database access as well as on how to integrate in networks or superior ERP systems. We gladly send you detailed information on all our current training offers on request.

Individually we offer trainings according to your specific demands - in Karlsruhe or on-site in your company.



Delivery program label printers

Pos.		Part no.	Printers with a left-aligned material guide	Part no.	Print heads	dpi	Part no.	Wear parts
		5977030	Label printer SQUIX 2/300	5977384.001	Print head 2	300	5954102.001	Print roller DR2
1.1		5977031	Label printer SQUIX 2/600	5977385.001	Print head 2	600	5954978.001	Print roller DRS2
1.1	-	5977032	Label printer SQUIX 2/300P	5977384.001	Print head 2	300	5954102.001 5954978.001	Print roller DR2 Print roller DRS2
		5977033	Label printer SQUIX 2/600P	5977385.001	Print head 2	600	5954104.001	Rewind assist roller RR2
		5977014	Label printer SQUIX 4.3/200	5977382.001	Print head 4.3	200		
	The state of the s	5977015	Label printer SQUIX 4.3/300	5977383.001	Print head 4.3	300	5954180.001	Print roller DR4
		5977001	Label printer SQUIX 4/300	5977444.001	Print head 4	300	5954985.001	Print roller DRS4
1.0		5977002	Label printer SQUIX 4/600	5977380.001	Print head 4	600		
1.2		5977016	Label printer SQUIX 4.3/200P	5977382.001	Print head 4.3	200		
		5977017	Label printer SQUIX 4.3/300P	5977383.001	Print head 4.3	300	5954180.001 5954985.001	Print roller DR4 Print roller DRS4
		5977004	Label printer SQUIX 4/300P	5977444.001	Print head 4	300	5954183.001	Rewind assist roller RR4
		5977005	Label printer SQUIX 4/600P	5977380.001	Print head 4	600		
		5977034	Label printer SQUIX 6.3/200	5977386.001	Print head 6.3	200	5954245.001	Print roller DR6
		5977035	Label printer SQUIX 6.3/300	5977387.001	Print head 6.3	300	5954979.001	Print roller DRS6
1.3		5977036	Label printer SQUIX 6.3/200P	5977386.001	Print head 6.3	200	5954245.001 5954979.001	Print roller DR6 Print roller DRS6
		5977037	Label printer SQUIX 6.3/300P	5977387.001	Print head 6.3	300	5954246.001	Rewind assist roller RR6
Pos.		Part no.	Printers with a centered material guide	Part no.	Print heads	dpi	Part no.	Wear parts
		5977018	Label printer SQUIX 4.3/200M	5977382.001	Print head 4.3	200	5954180.001	Print roller DR4
		5977019	Label printer SQUIX 4.3/300M	5977383.001	Print head 4.3	300	5954985.001 5953700.001	Print roller DRS4 Print roller DR4-M25
	-	5977010	Label printer SQUIX 4/300M	5977444.001	Print head 4	300	5953701.001	Print roller DR4-M50
1.4		5977011	Label printer SQUIX 4/600M	5977380.001	Print head 4	600	5953702.001	Print roller DR4-M80
1.4		5977022	Label printer SQUIX 4.3/200MP	5977382.001	Print head 4.3	200	5954180.001 5954985.001	Print roller DR4 Print roller DRS4
	ALL PL	5977023	Label printer SQUIX 4.3/300MP	5977383.001	Print head 4.3	300	5953700.001	Print roller DR4-M25
	10	5977007	Label printer SQUIX 4/300MP	5977444.001	Print head 4	300	5953701.001 5953702.001	Print roller DR4-M50 Print roller DR4-M80
		5977008	Label printer SQUIX 4/600MP	5977380.001	Print head 4	600	5954183.001	Rewind assist roller RR4
		5977024	Label printer SQUIX 4.3/300MT	5977383.001	Print head 4.3	300	5954180.001 5954985.001	Print roller DR4 Print roller DRS4
1.5		5977012	Label printer SQUIX 4/300MT	5977444.001	Print head 4	300	5953700.001	Print roller DR4-M25
	3	5977025	Label printer SQUIX 4/600MT	5977380.001	Print head 4	600	5953701.001 5953702.001	Print roller DR4-M50 Print roller DR4-M80

Pos.	Part no.	Special printers
1.8	5977xxx.124	Printers with a conductive ESD surface Label printer SQUIX x/xxx-ESD "x" - choose device from Pos. 1.1-1.5
1.9	5977xxx.122	Printers with a hinged cover for food applications Label printer SQUIX x/xxx-FOOD "x" - choose device from Pos. 1.1-1.5

 \boldsymbol{x} - user specific part no. following request

	Scope of delivery:
	Label printer Power cable Type E+F, length 1.8 m Connecting cable USB, length 1.8 m USB WLAN stick 2.4 GHz 802.11b/g/n Operator's manual DE/EN
DVD:	Operator's manual in 30 languages Configuration manual DE/EN/FR Service manual DE/EN Spare parts list DE/EN Programming manual EN WHQL certified Windows printer drivers for Windows Vista Server 2008 Windows 7 Server 2008 R2 Windows 8 Server 2012 Windows 8.1 Server 2012 R2 Windows 10 Server 2016 Apple Mac OS X printer drivers DE/EN/FR Linux printer drivers DE/EN/FR Label software cablabel S3 Lite cablabel S3 Viewer Database Connector

Delivery program accessories

Pos.		Part no.	
2.1	***	6010186	External operation panel
2.1		5907718	Connecting cable USB, length 1,8 m
		5907730	Connecting cable USB, length 3 m
		5907750	Connecting cable USB, length 5 m
2.3		5977797 5977339	Antistatic brush 2" Antistatic brush 4" / 6"
2.6	0	5959622	Adapter 100
2.7		5977370	SD memory card 8 GB
2.8		5977730	USB memory stick 8 GB
2.9		5977731	USB WLAN stick with rod antenna 2.4 GHz 802.11b/g/n + 5 GHz a/n/ac
2,10		5977732	USB Bluetooth adapter
2.11	3	5978911.597	Barcode tester CC100 for linear and 2D barcodes
Pos.		Part no.	Label peel-off
2.12		5977585	Present sensor PS800
2.13		5984482 5977538	Present sensor PS 2/900 Present sensor PS 4/900
2.14	F	5977735	Present sensor PS1000 MP
2.15	D 60 09	5977798 5978908 5977799	Extended peel-off plate DP210 Extended peel-off plate DP410 Extended peel-off plate DP610
2.16	P	5978909	Product sensor with reflector
Pos.		Part no.	Interfaces, switches
3.1	þ	5977767	I/O interface
3.2		5917651	I/O interface connector SUB-D 25 pin
3.3	1	5948205	Label selection - I/O box
3.4		5955710	Hand switch TR2
3.5	P	5955711	Foot switch

Pos		Part no.	Connecting cable
4.1		5550818	Connecting cable RS232 C 9/9 pin, length 3 m
Pos		Part no.	Label cutting, perforating, stacking
5.1		5979032 5978900 5979033	Cutter CU200 Cutter CU400 Cutter CU600
5.2		5978901 5978920	Perforation cutter PCU400/2,5 Perforation cutter PCU400/10
5.3		5978902	Stacker with cutter and base frame ST400 M
5.5		5хххххх	Support table, label WxH
Pos		Part no.	Label rewinding, unwinding
6.1		5979031 5978903	Rewind guide plate RG200 Rewind guide plate RG400
6.3		5948102.597 5943251.597	External rewinder ER1/210 External rewinder ER2/210
6.5		5946090 5946420	External rewinder ER4/300 External rewinder ER6/300
6.6		5946091 5946421	External unwinder EU4/300 External unwinder EU6/300
6.7	12	5978943	Adapter kit for ER4, ER6 and EU4, EU6

 \boldsymbol{x} - user specific part no. following request

Delivery program accessories

Pos.		Part no.	Applicators, demand modules
7.1		5976086 5976087 5976088	Applicator S1000-220 Applicator S1000-300 Applicator S1000-400
		5949072	Universal pad A1021 70x60
7.2	AL.	5949075	Universal pad A1021 90x90
		59ххххх	Tamp pad A1021 WxH
		5949076	Universal pad A1321 116x102
7.3		5949077	Universal pad A1321 116x152
		59ххххх	Tamp pad A1321 WxH
7.4	Att	59xxxxx	Blow pad A2021 WxH
7.5		59xxxxx	Roll-on pad A1411 WxH
7.6		5976085	Applicator S3200
7.7		59ххххх	Tamp pad A3200-1100 WxH
7.8	30	59ххххх	Blow pad A3200-2100 WxH
7.9		5976083 5979035	Demand module S5104 Demand module S5106
7.10		5976084	All-around labeler

 \boldsymbol{x} - user specific part no. following request

Pos.		Part no.	Mounting equipment
8.1	107	5979036 5978910 5978923	Mounting plate SQUIX 2 Mounting plate SQUIX 4 Mounting plate SQUIX 6
8.2		5958365 5965929 5971136	Profile 40 Profile 80 Profile 120 special lengths on request
8.3		5961203	Base plate 500x255
8.4		5947400	Floor stand 1600
8.5	*40000000	5979037 5978922 5979038	Printer holder SQUIX 2 Printer holder SQUIX 4 Printer holder SQUIX 6
Pos.		Part no.	Special covers
9.2		5977773.001 5977764.001 5977774.001	Hinged cover SQUIX 2-FOOD Hinged cover SQUIX 4-FOOD Hinged cover SQUIX 6-FOOD
Pos.		Part no.	Protection chassis
9.3		5979071 5979305	Stainless steel chassis SQUIX 4 Stainless steel chassis SQUIX 6
9.3		5979305 5979080	Stainless steel chassis SQUIX 6 Dust protection chassis SQUIX 4 220 V
		5979305 5979080 5979300 5979080.126	Dust protection chassis SQUIX 4 220 V Dust protection chassis SQUIX 4 220 V Protection chassis SQUIX 6 220 V Protection chassis cleanroom SQUIX 4 Protection chassis cleanroom SQUIX 6 Label software
9.4		5979305 5979080 5979300 5979080.126 5979300.126	Dust protection chassis SQUIX 4 220 V Dust protection chassis SQUIX 6 220 V Protection chassis cleanroom SQUIX 4 Protection chassis cleanroom SQUIX 6

cab product overview

Label printers MACH1, MACH2

in the lower price segment



Label printers SQUIX 2

Industrial device for print widths up to 57 mm



Label printers XD4T

for double-sided printing



Print modules PX

to be integrated in labeling machines



Label dispensers HS, VS

for horizontal or vertical dispense



Label printers MACH 4S

where little space is available



Label printers SQUIX 4

Industrial device for print widths up to 108 mm



Label printers XC

for two-color printing



Labels

made from more than 400 materials



Labeling heads IXOR

to be integrated in labeling machines



Label printers EOS2

Desktop device for label rolls up to diameter 152 mm



Label printers SQUIX 6

Industrial device for print widths up to 168 mm



Print and apply systems Hermes+

for automation



Ribbons

in wax, resin and resin/wax qualities



Marking lasers FL+

with output powers 10 to 50 Watt



Label printers EOS5

Desktop device for label rolls up to diameter 203 mm



Label printers A8+

Industrial device for print widths up to 216 mm



Print and apply systems Hermes C

for two-color printing and applying



Label software cablabel S3

Design, print, control



Laser marking systems XENO 1

for single workpieces and series

